

Picture perfect sound

### Questions?

# Call Customer Service **1.888.213.5015**

Mon-Fri 8am-6pm EST

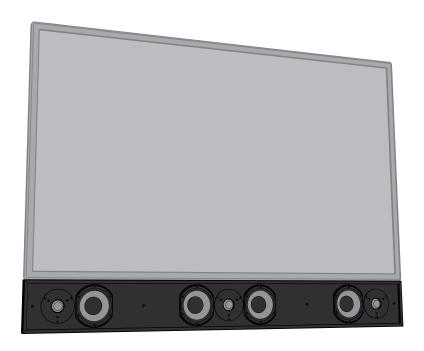
Visit us online for product support, guides and videos www.leonspeakers.com/support



#### **HzMMB**: Horizon MatchMount Bracket

Leon's Horizon MatchMount Bracket can be used to mount your Leon Horizon speaker directly to the wall, above or below any TV. This versatile bracket offers multiple points of adjustment for perfect fit, every time.

\_\_\_\_\_\_





----- Completed Install

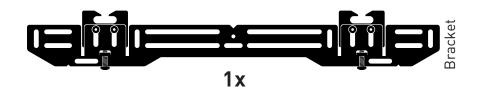






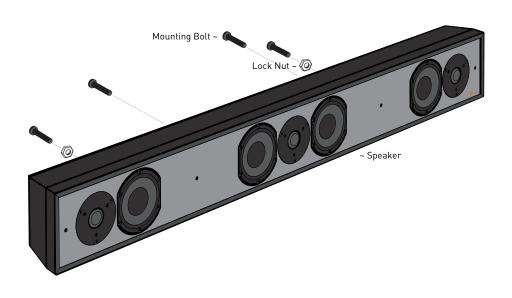


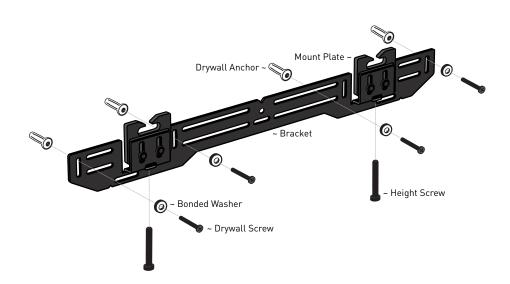




#### **Bracket Hardware**


\*Not to scale





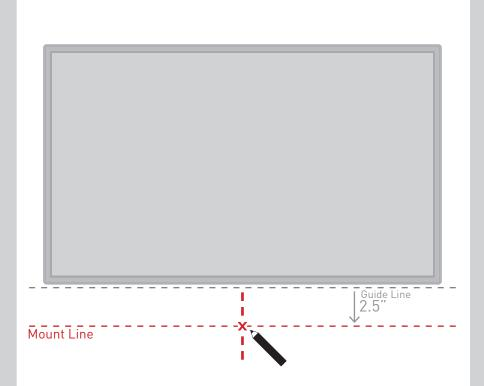
#### **Parts List**

\*Not to scale



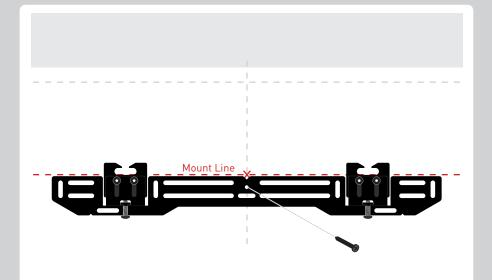
Mount **TV** level to wall and draw **Guide Line** level with TV edge\*

Top or Bottom dependent on speaker position



Draw a second **Mount Line** 2.5" from **Guide Line**Find **Center** of TV and **Mark** on **Mount Line** 

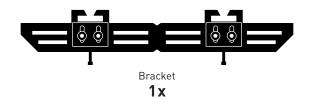
Above or Below dependent on speaker position

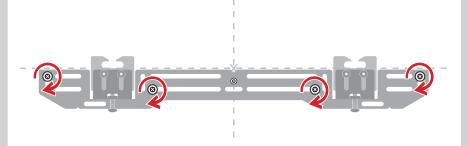


### Align and center top edge of **Bracket** with **Mount Line**

Bracket can be secured temporarily with a centered screw

-----





### Secure **Bracket** to wall using **Bonded Washers** with **Wood Screws** or **Drywall Anchors**

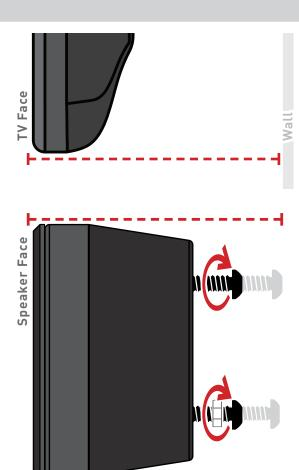
\*Minimum of 4 connections recommended

\*\*Connection locations may vary



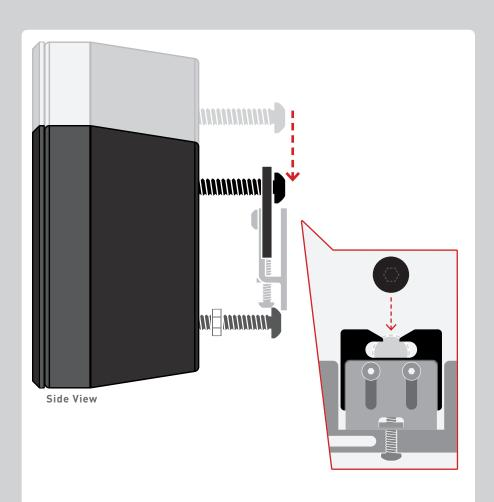




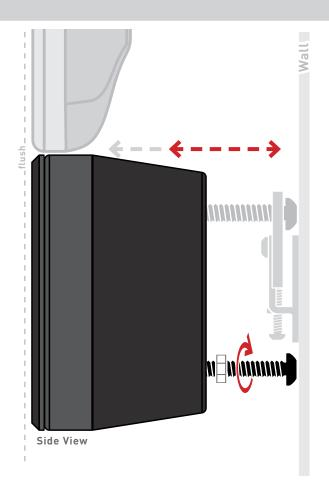


Measure depth from face of TV to the Wall and adjust speaker **Mounting Bolts** to match

Mounting Bolts come pre-installed

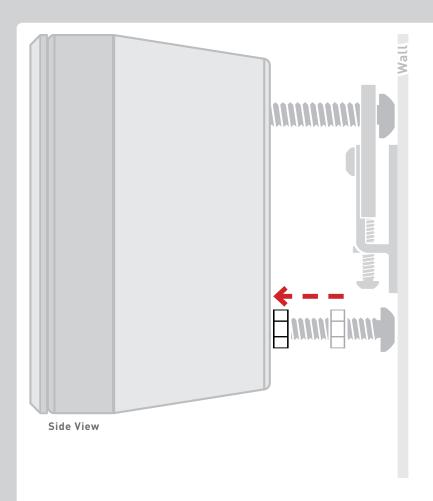


Hang speaker by securing **Top Mounting Bolts** in **Mounting Plates** 



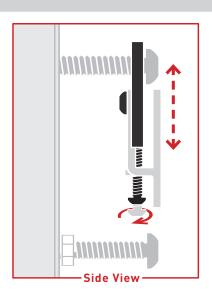
Adjust **Mounting Bolts** to align Speaker flush with TV

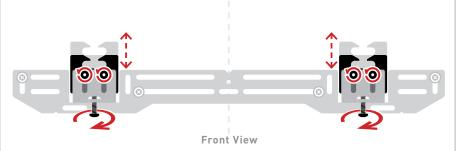
**Bottom Mounting Bolts** can adjust speaker tilt Front of speaker aligned with front of TV



Adjust Lock Nuts to secure assembly

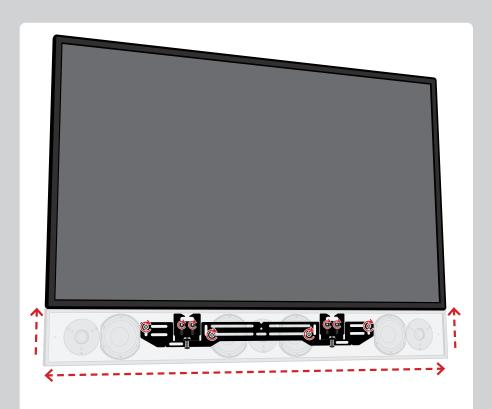
Lock Nuts come pre-installed





## Use **Height Screws** to adjust vertical alignment\*

\*Can be done with or without Speaker mounted Speaker should be flush with edge of TV



## Ensure all **Connections** are secure and connect **Wiring** to **Speaker**

Ensure flush TV/Speaker alignment before tightening



715 W. Ellsworth Road Ann Arbor, Michigan 48108 | 1.888.213.5015 | www.leonspeakers.com

Picture perfect sound